

Access Book 5

Unit 1: Lesson 7 (pages 13 & 14)

My Bedroom

Mr. Michael

Sunday, September 27<sup>th</sup>, 2020

# Rules & Procedures



Come to class on time.



If you do not respond to me verbally by saying your name or by typing your name in the chat, then you are absent.



Keep your mics on mute, until asked to share. Cameras should be turned on, and uniform shirts should be worn.



Please be on your best behavior.



No inappropriate profile pictures. Only pictures of yourself.



Only educational content to be posted in the chat.

# Learning Outcomes

#### Students will be able to:

- 1. Watch a short video on prepositions.
- 2. Review key language and vocabulary.
- 3. Write the correct words under the pictures.
- 4. Create sentences using pictures.
- 5. Make observations.
- 6. Complete the sentences using prepositions.
- 7. Create sentences using prepositions.

Starter: Watch the short video on Prepositions



## Lesson 7: My bedroom

Key Language
Prepositions
My pen is on the desk.

Vocabulary lamp, bear, bag, pen, picture, desk

# Preposition

A preposition is a word that shows position or, direction. Some examples are in, out, under, over, after, into, up, down, for, and between.

Go back to Eight Parts of Speech





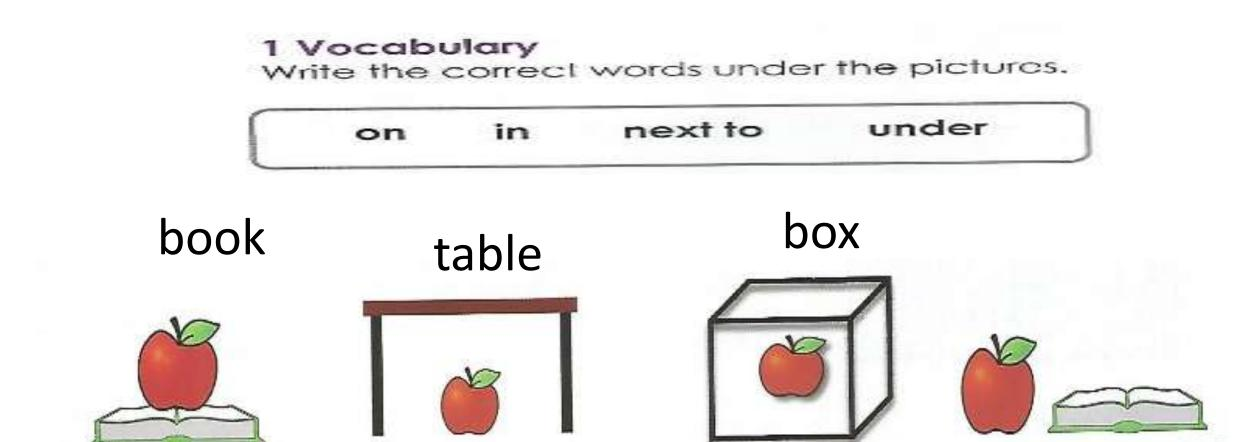
She worked <u>at</u> her desk.



in the sky.

Move on





under

make	sente	nces

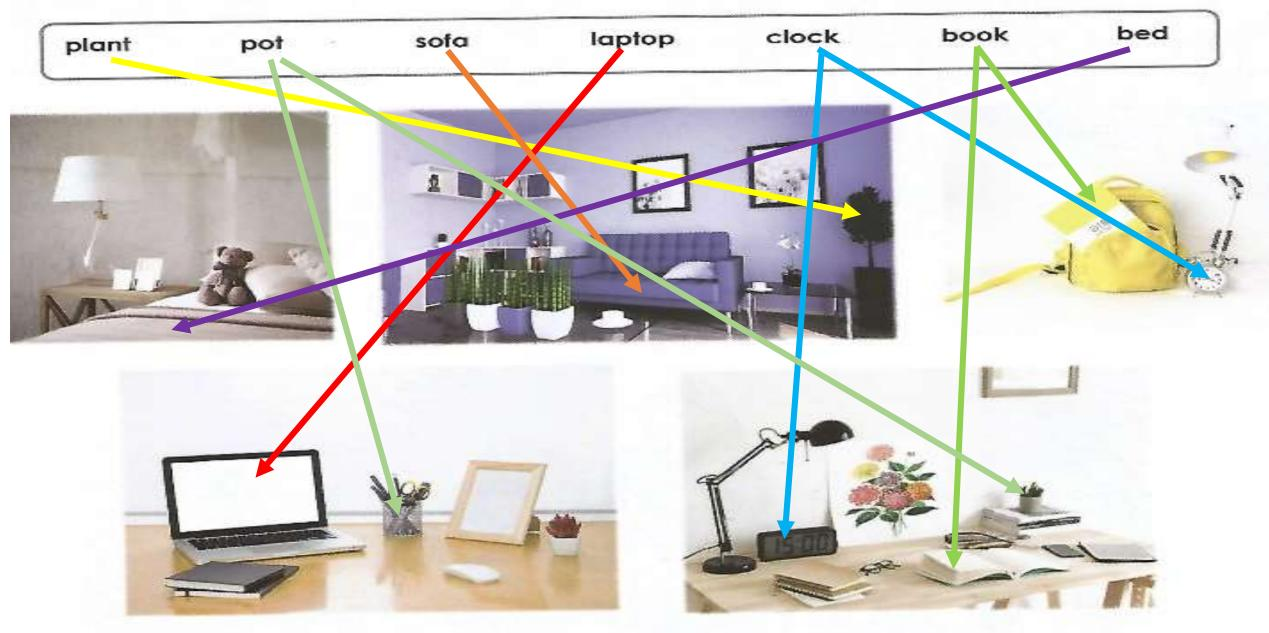
on

The	is	the	
There is	•••••	the	

in

next to

2 Talk Look at the pictures. What do you see?



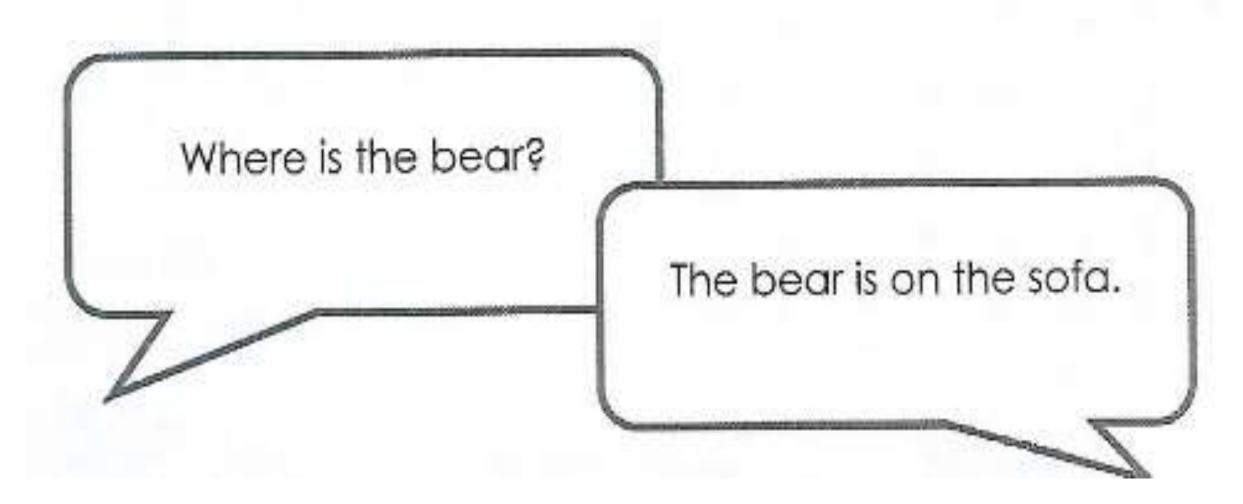
#### 3 Practice

Look at the pictures on page 13. Write in, on, under, or next to.

- 1 The book is \_\_\_\_ in \_\_\_\_ the bag. 5 The pens are \_\_\_ in \_\_\_ the pot.
- 2 The bear is on the bed. 6 The plants are on the table.
- 3 The clock is **next to** the lamp. 7 The books are \_\_\_ on \_\_ the desk.
- 4 The sofa is under the picture. 8 The table is next to the sofa.

#### 4 Talk

Ask your partner questions about the pictures on page 13.



In picture A, the bear is next to the bag.

In picture B, the bear is on the chair.

14

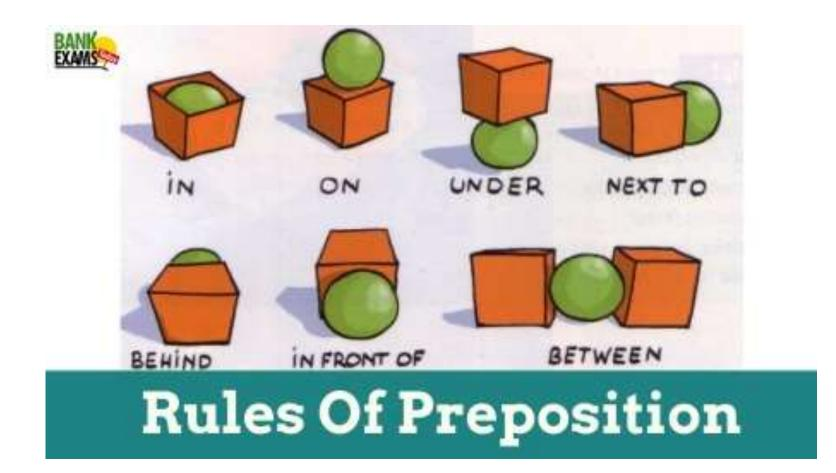




## Speaking Tip

Practice saying these words:

pen bag
picture bear
palace bedroom



### <u>Plenary -</u> <u>Exit Slip:</u>

Write a sentence about one of the pictures in the chat.





#### **Evaluate your learning for today in the chat:**

Type a **1** if you are confused.

Type a 2 if you are getting there.

Type a 3 if you got it!